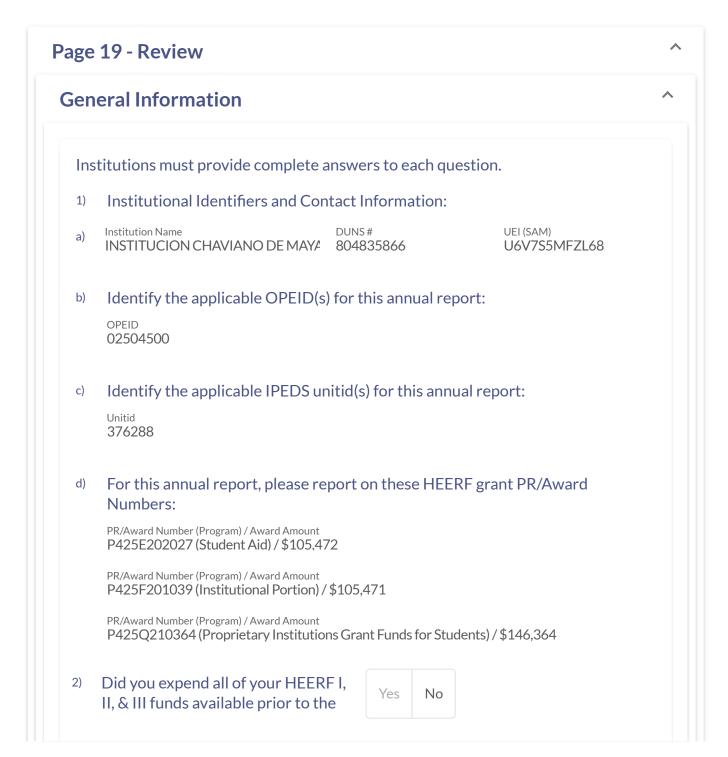


ESF / ESF Reporting / HEER - 804835866 - Year Three - Page 19 - Review

HEER Recipient Reporting Data Collection -Year Three

Submitted: cpajoserovira@yahoo.com - 3/24/2023, 5:02:33 PM



Submitted

end of the reporting period, making

this your final annual report? If your institution did not expend all available HEERF grant funds by the end of the reporting period, and will not have any HEERF expenditures to report after the current reporting period, please respond "YES" indicating that this will be your final annual report.

Websites

~

3) Reporting on institution websites:

a) HEERF quarterly reporting webpage URL:

Quarterly Reporting URL mitpr.edu

b) Student and Institutional Portion Reporting: Provide all active website URLs posted by your campus, or by the institution on behalf of your campus(es), as required by the public posting requirement from the May 13,

2021 notice in the Federal Register² for the student and institutional

portion including any active URLs that provide archived information.³ Student and Institutional Portion URL https://t.ly/OltL

Student and Institutional Portion URL https://t.ly/vIVF

Student and Institutional Portion URL https://t.ly/ iNI

²See https://www.federalregister.gov/d/2021-10196

³Include active landing/portal page(s) for quarterly reporting webpage(s). In addition, report any active quarterly reporting webpage(s) not referenced or linked from landing or portal pages including those that were published prior to quarterly reporting guidance (https://www.2.ed.gov/about/offices/list/ope/beerfauerterly/report2022.pdf)

(https://www2.ed.gov/about/offices/list/ope/heerfquarterlyreport2022.pdf)

How Aid Helped

^

- 4) How has HEERF helped your institution and your students?
 - a) HEERF enabled my institution to continue offering planned programs (i.e., programs of study listed in our course catalog) that were at risk of discontinuation due to pandemic-related factors

b) HEERF enabled my institution to keep student net prices similar to prepandemic levels

Strongly disagree D	Disagree Neutral	Agree	Strongly agree	N/A	Unable to Determine	
---------------------	------------------	-------	----------------	-----	---------------------	--

Net price refers to costs covered by students and their families and is calculated by adding tuition, fees, books, supplies, and living costs and subtracting grant and/or scholarship aid (e.g., Pell grants, school-based grants, merit scholarships)

c) HEERF enabled my institution to keep students enrolled by providing them with electronic devices and Internet access

Strongly disagree	Disagree	Neutral	Agree	Strongly agree	N/A	Unable to Determine
-------------------	----------	---------	-------	----------------	-----	---------------------

d) HEERF enabled my institution to keep students enrolled who were at risk of dropping out due to pandemic-related factors by providing direct financial support to students

Strongly disagree	Disagree	Neutral	Agree	Strongly agree	N/A	Unable to Determine
-------------------	----------	---------	-------	----------------	-----	---------------------

e) HEERF enabled my institution to keep faculty, staff, employees, and contractors at full salary levels who were at risk of unemployment due to pandemic-related factors

Strongly disagree	Disagree	Neutral	Agree	Strongly agree	N/A	Unable to Determine
-------------------	----------	---------	-------	----------------	-----	---------------------

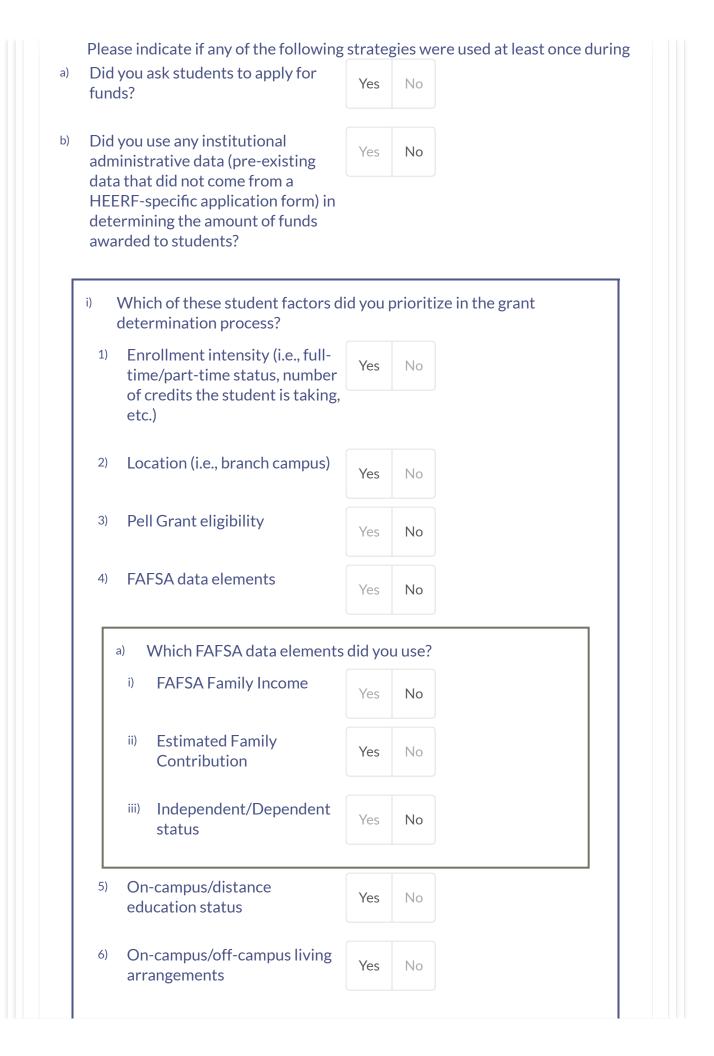
f) HEERF enabled my institution to purchase COVID tests, health screening, and the healthcare needed to help students and faculty

Strongly disagree	Disagree	Neutral	Agree	Strongly agree	N/A	Unable to Determine

Aid Determination

 \wedge

5) How did your institution determine which students received emergency financial aid grants to students and how much each student would receive?



	7) Academic level	Yes	No	
	8) Other	Yes	No	
c)	Did your institution use a specific methodology to calculate award amounts that is captured in a	Yes	No	
	flowchart, set of equations, a formula, or other documentation?			
Aid	Distribution			^

6) How did your institution distribute the emergency financial aid grants to students?

b)Electronic funds transfer /Direct depositYesNoc)Debit cardsYesNod)Payment appsYesNoe)OtherYesNo	a)	Checks	Yes	No
 d) Payment apps e) Other 	b)		Yes	No
e) Other	c)	Debit cards	Yes	No
e) Other Yes No	d)	Payment apps	Yes	No
	e)	Other	Yes	No

Emer	gency Grants - Guidance			^
7)	Did your institution provide any instructions, directions, or guidance to students (e.g., FAQs) about the emergency financial aid grants upon disbursement?	Yes	No	

Upload PDF/MS Word document instructions, directions, or guidance. Include screenshots of relevant websites

The grantee has uploaded 1 file(s) in response to this question.

File Name	Size	Last Modified
mit notificacion a estudiantes.pdf	134.2 KB	3/11/2023, 12:47:56 PM

Emergency Grants - Counts, Student, and Institution Funds

8) What percentage of students received emergency grants and how much did students receive in emergency grants by fund type and student type? Note: Institutions must provide complete answers to each question.

a) Complete the following table:

When IPEDS definitions apply (categories labeled with "(IPEDS categories)" in the form), use the same category for each student that is used to report to IPEDS. For the second and third annual HEERF reports (reporting on calendar years 2021 and 2022 in early 2022 and early 2023 respectively), if a student is not reported to IPEDS, for example because they are not enrolled for credit in courses that could lead to an award, then report that student under "Students not categorized in IPEDS." In the fourth, and fifth annual HEERF reports "Students not categorized in IPEDS" will no longer be an option in the form and institutions will need to track all of their students (regardless of if they would be included in IPEDS enrollment counts) and categorize them using the IPEDS classification methodology

Emergency Financial Aid Grants Awarded to Students: Report only disbursements related to Emergency Financial Aid Grants including using those grants to satisfy outstanding accounts. Any disbursements unrelated to Emergency Financial Aid Grants should not be included in the reported expenditures

Number of Students How many students were enrolled? (unduplicated count for the reporting period)

Number of Undergraduate₆ full-time₈ Pell grant recipients₉

148

Number of Undergraduate₆ full-time₈ Non-Pell grant recipients₁₀

2

Number of Undergraduate₆ part-time Pell grant recipients

0

Number of Undergraduate₆ part-time Non-Pell grant recipients

0

Number of Graduate full-time recipients

0

Number of Graduate part-time recipients

0

Number of Other7 recipients

0

Total number of Students

150

Number of HEERF Student Recipients – Emergency Grants to Students (unduplicated) How many students received HEERF emergency financial aid grants? (unduplicated across all HEERF sections)

Number of Undergraduate₆ full-time₈ Pell grant recipients₉

148

Number of Undergraduate₆ full-time₈ Non-Pell grant recipients₁₀

0

Number of Undergraduate₆ part-time Pell grant recipients

0

Number of Undergraduate₆ part-time Non-Pell grant recipients

0

Number of Graduate full-time recipients

	ς.

Number of Graduate part-time recipients

0

Number of Other₇ recipients

0

Total number of Students

148

HEERF (a)(1) Student Aid Portion Amount Disbursed What was the amount disbursed directly to students as Emergency Financial Aid Grants?

Amount disbursed to Undergraduate₆ full-time₈ Pell grant recipients₉

\$0.00

Amount disbursed to Undergraduate₆ full-time₈ Non-Pell grant recipients₁₀

\$0.00

Amount disbursed to Undergraduate₆ part-time Pell grant recipients

\$0.00

Amount disbursed to₆ part-time Non-Pell grant recipients

\$0.00

Amount disbursed to Graduate full-time recipients

\$0.00

Amount disbursed to Graduate part-time recipients

\$0.00

Amount disbursed to Other₇ recipients

\$0.00

Total amount disbursed to Students

\$0.00

HEERF (a)(1) Student Aid Portion Amount Disbursed What was the amount of Emergency Financial Aid Grants applied to satisfy student's outstanding account balance upon receiving affirmative written consent from students to do so? If funds were not used for this purpose, report \$0. Include only amounts that

benefited students who directly received Emergency Financial Aid Grants.

Amount disbursed to Undergraduate₆ full-time₈ Pell grant recipients₉

\$0.00

Amount disbursed to Undergraduate₆ full-time₈ Non-Pell grant recipients₁₀ \$0.00

Amount disbursed to Undergraduate₆ part-time Pell grant recipients

\$0.00

Amount disbursed to Undergraduate₆ part-time Non-Pell grant recipients

\$0.00

Amount disbursed to Graduate full-time recipients

\$0.00

Amount disbursed to Graduate part-time recipients

\$0.00

Amount disbursed to Other₇ recipients

\$0.00

Total amount disbursed to Students

\$0.00

HEERF (a)(1) Institutional Portion Amount Disbursed What was the amount disbursed directly to students as Emergency Financial Aid Grants?

Amount disbursed to Undergraduate₆ full-time₈ Pell grant recipients₉

\$0.00

Amount disbursed to $\mathsf{Undergraduate}_6\,\mathsf{full-time}_8\,\mathsf{Non-Pell\,grant\,recipients}_{10}$

\$0.00

Amount disbursed to Undergraduate₆ part-time Pell grant recipients

\$0.00

Amount disbursed to Undergraduate₆ part-time Non-Pell grant recipients

\$0.00

Amount disbursed to Graduate full-time recipients

\$0.00

Amount disbursed to Graduate part-time recipients

\$0.00

Amount disbursed to Other₇ recipients

\$0.00

Total amount disbursed to Students

\$0.00

HEERF (a)(1) Institutional Portion Amount Disbursed What was the amount of Emergency Financial Aid Grants applied to satisfy student's outstanding account balances upon receiving affirmative written consent from students to do so? If funds were not used for this purpose, report \$0. Include only amounts that benefited students who directly received Emergency Financial Aid Grants.

If funds were used to discharge account balances as lost revenue using institutional funds without affirmative written consent, do not report here, report in 9b as unpaid student accounts receivable or other student account debts.

Amount disbursed to Undergraduate₆ full-time₈ Pell grant recipients₉

\$0.00

Amount disbursed to Undergraduate₆ full-time₈ Non-Pell grant recipients₁₀

\$0.00

Amount disbursed to Undergraduate₆ part-time Pell grant recipients

\$0.00

Amount disbursed to Undergraduate₆ part-time Non-Pell grant recipients \$0.00

Amount disbursed to Graduate full-time recipients

\$0.00

Amount disbursed to Graduate part-time recipients

\$0.00

Amount disbursed to Other₇ recipients

\$0.00

Total amount disbursed to Students

\$0.00

⁶For students in both undergraduate and graduate categories, classify as a graduate student.

⁷Students that are not considered undergraduate or graduate students, for example, non-credit students.

⁸For students who had multiple enrollment intensities, classify as full-time.

⁹Designate the student as a Pell grant recipient if the student was a Pell grant recipient at any time within the applicable reporting period.

¹⁰Includes non-FAFSA filers.

Emergency Grants - (a)(2), (a)(3), and (a)(4) Funds

- ~
- 8) What percentage of students received emergency grants and how much did students receive in emergency grants by fund type and student type? *Note: Institutions must provide complete answers to each question.*

a) Complete the following table:

When IPEDS definitions apply (categories labeled with "(IPEDS categories)" in the form), use the same category for each student that is used to report to IPEDS. For the second and third annual HEERF reports (reporting on calendar years 2021 and 2022 in early 2022 and early 2023 respectively), if a student is not reported to IPEDS, for example because they are not enrolled for credit in courses that could lead to an award, then report that student under "Students not categorized in IPEDS." In the fourth, and fifth annual HEERF reports "Students not categorized in IPEDS" will no longer be an option in the form and institutions will need to track all of their students (regardless of if they would be included in IPEDS enrollment counts) and categorize them using the IPEDS classification methodology

Emergency Financial Aid Grants Awarded to Students: Report only disbursements related to Emergency Financial Aid Grants including using those grants to satisfy outstanding accounts. Any disbursements unrelated to Emergency Financial Aid Grants should not be included in the reported expenditures

HEERF (a)(4) Amount Disbursed (Proprietary Institution Grant Funds for Students) What was the amount disbursed directly to students as Emergency Financial Aid Grants?

If funds were not used for this purpose, report \$0.

Amount disbursed to Undergraduate₆ full-time₈ Pell grant recipients₉

\$145,808.00

Amount disbursed to Undergraduate₆ full-time₈ Non-Pell grant recipients₁₀

\$0.00

Amount disbursed to Undergraduate₆ part-time Pell grant recipients

\$0.00

Amount disbursed to Undergraduate₆ part-time Non-Pell grant recipients

\$0.00

Amount disbursed to Graduate full-time recipients

\$0.00

Amount disbursed to Graduate part-time recipients

\$0.00

Amount disbursed to Other7 recipients

\$0.00

Total amount disbursed to Students

\$145,808.00

HEERF (a)(4) Amount Disbursed (Proprietary Institution Grant Funds for Students) What was the amount of Emergency Financial Aid Grants applied to satisfy student's outstanding account balance upon receiving affirmative written consent from students to do so?

If funds were not used for this purpose, report \$0.

Amount disbursed to Undergraduate₆ full-time₈ Pell grant recipients₉

\$0.00

Amount disbursed to Undergraduate $_6$ full-time $_8$ Non-Pell grant recipients $_{10}$

\$0.00

Amount disbursed to Undergraduate₆ part-time Pell grant recipients

\$0.00

Amount disbursed to Undergraduate₆ part-time Non-Pell grant recipients

\$0.00

Amount disbursed to Graduate full-time recipients

\$0.00

Amount disbursed to Graduate part-time recipients

\$0.00

Amount disbursed to Other7 recipients

\$0.00

Total amount disbursed to Students

\$0.00

⁶For students in both undergraduate and graduate categories, classify as a graduate student.

⁷Students that are not considered undergraduate or graduate students, for example, non-credit students.

⁸For students who had multiple enrollment intensities, classify as full-time.

⁹Designate the student as a Pell grant recipient if the student was a Pell grant recipient at any time within the applicable reporting period.

¹⁰Includes non-FAFSA filers.

¹³Do NOT include funds from the Institutional Resilience and Expanded Postsecondary Opportunity (IREPO) funds as part of this annual performance report.

Emergency Grants - Min/Max, Calculated Totals, and Averages

8) What percentage of students received emergency grants and how much did students receive in emergency grants by fund type and student type? Note: Institutions must provide complete answers to each question. \wedge

a) Complete the following table:

When IPEDS definitions apply (categories labeled with "(IPEDS categories)" in the form), use the same category for each student that is used to report to IPEDS. For the second and third annual HEERF reports (reporting on calendar years 2021 and 2022 in early 2022 and early 2023 respectively), if a student is not reported to IPEDS, for example because they are not enrolled for credit in courses that could lead to an award, then report that student under "Students not categorized in IPEDS." In the third, fourth, and fifth annual HEERF reports "Students not categorized in IPEDS" will no longer be an option in the form and institutions will need to track all of their students (regardless of if they would be included in IPEDS enrollment counts) and categorize them using the IPEDS classification methodology

Emergency Financial Aid Grants Awarded to Students: Report only disbursements related to Emergency Financial Aid Grants including using those grants to satisfy outstanding accounts. Any disbursements unrelated to Emergency Financial Aid Grants should not be included in the reported expenditures

Minimum and maximum award Minimum (non-zero amount) combined (combined across HEERF funds) amount awarded to any one student who received any HEERF funds.

Amount disbursed to Undergraduate₆ full-time₈ Pell grant recipients₉

\$600.00

Amount disbursed to Undergraduate₆ full-time₈ Non-Pell grant recipients₁₀

\$0.00

Amount disbursed to Undergraduate₆ part-time Pell grant recipients

\$0.00

Amount disbursed to Undergraduate₆ part-time Non-Pell grant recipients

\$0.00

Amount disbursed to Graduate full-time recipients

\$0.00

Amount disbursed to Graduate part-time recipients

\$0.00

Amount disbursed to Other7 recipients

\$0.00

Overall Minimum

\$600.00

Minimum and maximum award

Maximum combined (combined across HEERF funds) amount awarded to any one student who received any HEERF funds.

Amount disbursed to Undergraduate₆ full-time₈ Pell grant recipients₉

\$650.00

Amount disbursed to $\mathsf{Undergraduate}_6\,\mathsf{full-time}_8\,\mathsf{Non-Pell\,grant\,recipients}_{10}$

\$0.00

Amount disbursed to Undergraduate_6 part-time Pell grant recipients

\$0.00

Amount disbursed to Undergraduate₆ part-time Non-Pell grant recipients

\$0.00

Amount disbursed to Graduate full-time recipients

\$0.00

Amount disbursed to Graduate part-time recipients

\$0.00

Amount disbursed to Other7 recipients

\$0.00

Overall Maximum

\$650.00

HEERF Amount of Grants Disbursed What was the amount of grants disbursed to students through all HEERF funds?

Amount disbursed to Undergraduate₆ full-time₈ Pell grant recipients₉

\$145,808.00

Amount disbursed to $Undergraduate_6$ full-time₈ Non-Pell grant recipients₁₀

\$0.00

Amount disbursed to Undergraduate₆ part-time Pell grant recipients

\$0.00

Amount disbursed to Undergraduate₆ part-time Non-Pell grant recipients

\$0.00

Amount disbursed to Graduate full-time recipients

\$0.00

Amount disbursed to Graduate part-time recipients

\$0.00

Amount disbursed to Other₇ recipients

\$0.00

Total amount disbursed to Students

\$145,808.00

Average HEERF Amount Awarded Among students who received HEERF emergency financial aid grants, what was the average award amount per student?

Amount disbursed to Undergraduate₆ full-time₈ Pell grant recipients₉

\$985.19

Amount disbursed to Undergraduate₆ full-time₈ Non-Pell grant recipients₁₀

Amount disbursed to Undergraduate₆ part-time Pell grant recipients

Amount disbursed to Undergraduate₆ part-time Non-Pell grant recipients

Amount disbursed to Graduate full-time recipients

Amount disbursed to Graduate part-time recipients

Amount disbursed to Other₇ recipients

Total amount disbursed to Students

\$985.19

⁶For students in both undergraduate and graduate categories, classify as a graduate student.

⁷Students that are not considered undergraduate or graduate students, for example, non-credit students.

⁸For students who had multiple enrollment intensities, classify as full-time.

⁹Designate the student as a Pell grant recipient if the student was a Pell grant recipient at any time within the applicable reporting period.

¹⁰Includes non-FAFSA filers.

Emergency Grants - Title IV

8) What percentage of students received emergency grants and how much did students receive in emergency grants by fund type and student type? Note: Institutions must provide complete answers to each question.

 b) Among the students enrolled in your institution, how many were NOT Title IV eligible throughout their enrollment during the reporting period? Enrolled Students Not Eligible
 2

Based on the Department's Final Regulations issued on May 14, 2021 (86 FR 26608, available at https://www.federalregister.gov/d/2021-10190), students are not required to be eligible for Title IV student financial aid in order to receive HEERF emergency financial aid grants. Title IV eligibility for this question is based on the number of students for whom the institution has received an Institutional Student Information Record (ISIR) plus the number of students should be classified as Title IV eligible if they were determined to be Title IV eligible at any point during the reporting period.

i) The percentage of students enrolled in your institution who were NOT Title IV eligible throughout their enrollment during the reporting period is $\begin{array}{l} {\sf Percentage \ of \ Enrolled \ Students \ Not \ Eligible} \\ {\rm 1.33\%} \end{array}$

 c) Among students who received emergency financial aid grants, how many were NOT Title IV eligible throughout their enrollment during the reporting period? Students Not Eligible Who Received Grants
 0

i) The percentage of students who received emergency financial aid grants who were not Title IV eligible throughout their enrollment during the reporting period is Percentage of Students Not Eligible Who Received Grants

Emergency Grants - Race/Ethnicity

0.00%

- 8) What percentage of students received emergency grants and how much did students receive in emergency grants by fund type and student type? *Note: Institutions must provide complete answers to each question.*
- d) What number of students were enrolled, what number received emergency grants, and how much grant aid did the students receive by IPEDS race/ethnicity categories?

American Indian or Alaska Native

Enrolled student count (unduplicated)

0

Number of students who received at least one Emergency Financial Aid Grant (unduplicated)

0

What was the total amount of Emergency Financial Aid Grants disbursed to students through all HEERF funds?

\$0.00

Average HEERF Amount Awarded

Asian

Enrolled student count (unduplicated)

0

Number of students who received at least one Emergency Financial Aid Grant (unduplicated)

0

What was the total amount of Emergency Financial Aid Grants disbursed to students through all HEERF funds?

\$0.00

Average HEERF Amount Awarded

Black or African American

Enrolled student count (unduplicated)

0

Number of students who received at least one Emergency Financial Aid Grant (unduplicated)

0

What was the total amount of Emergency Financial Aid Grants disbursed to students through all HEERF funds?

\$0.00

Average HEERF Amount Awarded

Hispanic/Latino

Enrolled student count (unduplicated)

150

Number of students who received at least one Emergency Financial Aid Grant (unduplicated)

148

What was the total amount of Emergency Financial Aid Grants disbursed to students through all HEERF funds?

\$251,278.00

Average HEERF Amount Awarded

\$1,697.82

Native Hawaiian or Other Pacific Islander

Enrolled student count (unduplicated)

0

Number of students who received at least one Emergency Financial Aid Grant (unduplicated)

0

What was the total amount of Emergency Financial Aid Grants disbursed to students through all HEERF funds?

\$0.00

Average HEERF Amount Awarded

White

Enrolled student count (unduplicated)

0

Number of students who received at least one Emergency Financial Aid Grant (unduplicated)

0

What was the total amount of Emergency Financial Aid Grants disbursed to students through all HEERF funds?

\$0.00

Average HEERF Amount Awarded

Two or more races

Enrolled student count (unduplicated)

0

Number of students who received at least one Emergency Financial Aid Grant (unduplicated)

0

What was the total amount of Emergency Financial Aid Grants disbursed to students through all HEERF funds?

\$0.00

Average HEERF Amount Awarded

Race/ethnicity unknown

Enrolled student count (unduplicated)

Number of students who received at least one Emergency Financial Aid Grant (unduplicated)

0

What was the total amount of Emergency Financial Aid Grants disbursed to students through all HEERF funds?

\$0.00

Average HEERF Amount Awarded

Nonresident alien

Enrolled student count (unduplicated)

0

Number of students who received at least one Emergency Financial Aid Grant (unduplicated)

0

What was the total amount of Emergency Financial Aid Grants disbursed to students through all HEERF funds?

\$0.00

Average HEERF Amount Awarded

Students not categorized in IPEDS

Enrolled student count (unduplicated)

0

Number of students who received at least one Emergency Financial Aid Grant (unduplicated)

0

What was the total amount of Emergency Financial Aid Grants disbursed to students through all HEERF funds?

\$0.00

Average HEERF Amount Awarded

Emergency Grants - Gender and Age

8) What percentage of students received emergency grants and how much did students receive in emergency grants by fund type and student type? Note: Institutions must provide complete answers to each question. ゝ

e) What number of students were enrolled, what number received emergency grants, and how much grant aid did the students receive by IPEDS gender categories?

Men

Enrolled student count (unduplicated)

40

Number of students who received at least one Emergency Financial Aid Grant (unduplicated)

40

What was the total amount of grants disbursed to students through all HEERF funds?

\$15,000.00

Average HEERF Amount Awarded

\$375.00

Women

Enrolled student count (unduplicated)

110

Number of students who received at least one Emergency Financial Aid Grant (unduplicated)

108

What was the total amount of grants disbursed to students through all HEERF funds?

\$73,530.00

Average HEERF Amount Awarded

\$680.83

Students not categorized in IPEDS

Enrolled student count (unduplicated)

0

Number of students who received at least one Emergency Financial Aid Grant (unduplicated)

0

What was the total amount of grants disbursed to students through all HEERF funds?

\$0.00

Average HEERF Amount Awarded

f) What number of students were enrolled, what number received emergency grants and how much grant aid did the students receive by IPEDS age categories?

Institutions should follow IPEDS Fall enrollment guidelines (https://nces.ed.gov/ipeds/use-the-data/surveycomponents/8/fall-enrollment) for when to capture a student's age. For example, institutions operating on a traditional academic year calendar (semester, trimester, quarter, or 4-1-4) report Fall enrollment as of the institution's official fall reporting date or October 15. Institutions operating on a calendar that differs by program or that enrolls students on a continuous basis (referred to as program reporters) report Fall enrollment as students enrolled any time during the period August 1 and October 31.

Ages 25 and older

Enrolled student count (unduplicated)

85

Number of students who received at least one Emergency Financial Aid Grant (unduplicated)

83

What was the total amount of grants disbursed to students through all HEERF funds?

\$54,000.00

Average HEERF Amount Awarded

\$650.60

Ages 24 and younger

Enrolled student count (unduplicated)

65

Number of students who received at least one Emergency Financial Aid Grant (unduplicated)

\$3	35,400.00
A١	verage HEERF Amount Awarded
\$5	44.62
	ge not available in administrative records (e.g., IPEDS, FAFSA, .c.)
Er	nrolled student count (unduplicated)
0	
	umber of students who received at least one Emergency Financial Aid Grant nduplicated)
0	
	hat was the total amount of grants disbursed to students through all HEERF nds?
\$2	251,278.00
A١	verage HEERF Amount Awarded
\$∝	
	titutional Expenditures

a) Provide the total amount of HEERF funds expended during the reporting period on each of the following categories:

Providing additional Emergency Financial Aid Grants to students.

Amount in (a)(1) institutional d \$0.00	Amount in (a)(2) dollars, if appli \$0.00	Amount in (a)(3) dollars, if appli \$0.00
Explanatory Notes None		
account balances for co	ncial Aid Grants to cover osts such as debt forgive	student outstanding
tuition, or fees. Amount in (a)(1) institutional d \$0.00	Amount in (a)(2) dollars, if appli \$0.00	Amount in (a)(3) dollars, if appli \$0.00
Explanatory Notes None		
Indirect cost recovery/ the grants. Amount in (a)(1) institutional d \$ 0.00	facilities and administrat Amount in (a)(2) dollars, if appli \$ 0.00	Amount in (a)(3) dollars, if appli \$ 0.00
Explanatory Notes None		
•	oviding additional technors or tablets, or covering Amount in (a)(2) dollars, if appli \$ 0.00	•
Explanatory Notes None		11
-	g the costs of high-speed to an online environmen	
Amount in (a)(1) institutional d \$ 0.00	Amount in (a)(2) dollars, if appli \$ 0.00	Amount in (a)(3) dollars, if appli \$ 0.00

decisions to limit housi housing costs to reduct off-campus housing for travel expenses for stu	s housing costs due to do ing to one student per ro e housing density; paying r students who need to b dents who need to leave or campus interruptions	om; subsidizing g for hotels or other e isolated; paying campus early due to
Amount in (a)(1) institutional d \$ 0.00	Amount in (a)(2) dollars, if appli \$ 0.00	Amount in (a)(3) dollars, if appli \$ 0.00
Explanatory Notes		
provide pre-packaged	ce to reduce density in ea meals, or to add hours to odate social distancing.	-
Amount in (a)(1) institutional d \$ 0.00	Amount in (a)(2) dollars, if appli \$ 0.00	Amount in (a)(3) dollars, if appli \$ 0.00
Explanatory Notes		
	ting additional class sect se for hiring more instru tions.	
Amount in (a)(1) institutional d \$ 0.00	Amount in (a)(2) dollars, if appli \$ 0.00	Amount in (a)(3) dollars, if appli \$ 0.00
Explanatory Notes		

received HEERF (a)(2) grant funds now may expend them on the acquisition of real property, renovations, or construction related to preventing, preparing for, and responding to the coronavirus.

Before commencing any renovations, construction, or real property projects supported by HEERF (a) (2) grant funds, grantees must receive approval for the project from the Department. Include in explanatory notes, title(s) of construction, renovation, and real property projects.

Amount in (a)(2) dollars, if applicable 0.00

Purchasing, leasing, or renting additional instructional equipment and supplies (such as laboratory equipment or computers) to reduce the number of students sharing equipment or supplies during a single class period and to provide time for disinfection between uses.

Amount in (a)(1) institutional d	Amount in (a)(2) dollars, if appli	Amount in (a)(3) dollars, if appli
\$ 0.00	\$ 0.00	\$ 0.00
Explanatory Notes		

Purchasing faculty and staff training in online instruction; or paying additional funds to staff who are providing training in addition to their regular job responsibilities.

Amount in (a)(1) institutional d	Amount in (a)(2) dollars, if appli	Amount in (a)(3) dollars, if appli
\$ 0.00	\$ 0.00	\$ 0.00

Explanatory Notes None

Purchasing, leasing, or renting additional equipment or software to enable distance learning, or upgrading campus wi-fi access or extending open networks to parking lots or public spaces, etc.

Amount in (a)(1) institutional dAmount in (a)(2) dollars, if appliAmount in (a)(3) dollars, if appli.\$ 0.00\$ 0.00\$ 0.00	Amount in (a)(1) institutional d	Amount in (a)(2) dollars, if appli	Amount in (a)(3) dollars, if appli
	\$ 0.00	\$ 0.00	\$ 0.00

Explanatory Notes None

Implementing evidence-based practices to monitor and suppress coronavirus in accordance with public health guidelines.

Include campus safety and operations activities here. To the extent that campus safety and operations were not evidence-based, describe those activities in the explanatory notes field.

\$ @xQQnatory Notes None	\$ 0.00	\$ 0.00
		/_
opportunity to receive unemployment of a fa	treach to financial aid app e a financial aid adjustme mily member or independ bed in section 479A of th	nt due to the recent dent student, or other
Amount in (a)(1) institutional d \$ 0.00	Amount in (a)(2) dollars, if appli \$ 0.00	Amount in (a)(3) dollars, if appli \$ 0.00
Explanatory Notes None		
regarding what may be approp	EERF Lost Revenue FAQs (March 19 riately included in an estimate of los	t revenue.
Please see the Department's Hi regarding what may be approp Amount in (a)(1) institutional d \$ 0.00 Explanatory Notes	EERF Lost Revenue FAQs (March 19 riately included in an estimate of los	
Please see the Department's Hi regarding what may be approp Amount in (a)(1) institutional d \$ 0.00	EERF Lost Revenue FAQs (March 19 riately included in an estimate of los Amount in (a)(2) dollars, if appli	t revenue. Amount in (a)(3) dollars, if appli
Please see the Department's Hi regarding what may be appropriation Amount in (a)(1) institutional d \$ 0.00 Explanatory Notes None Other Uses of (a)(1) Ir	EERF Lost Revenue FAQs (March 19 riately included in an estimate of los Amount in (a)(2) dollars, if appli	t revenue. Amount in (a)(3) dollars, if appli \$ 0.00
Please see the Department's Hi regarding what may be approp Amount in (a)(1) institutional d \$ 0.00 Explanatory Notes None	EERF Lost Revenue FAQs (March 19 riately included in an estimate of los Amount in (a)(2) dollars, if appli \$ 0.00	t revenue. Amount in (a)(3) dollars, if appli \$ 0.00
Please see the Department's Hi regarding what may be appropriation of the second secon	EERF Lost Revenue FAQs (March 19 riately included in an estimate of los Amount in (a)(2) dollars, if appli \$ 0.00	t revenue. Amount in (a)(3) dollars, if appli \$ 0.00
Please see the Department's Hi regarding what may be appropriation of the propriation of the proprise of the propriation of the	EERF Lost Revenue FAQs (March 19 riately included in an estimate of los Amount in (a)(2) dollars, if appli \$ 0.00	t revenue. Amount in (a)(3) dollars, if appli \$ 0.00
Please see the Department's Hi regarding what may be appropriation of the propriation of the proprise of the propriation of the	EERF Lost Revenue FAQs (March 19 riately included in an estimate of los Amount in (a)(2) dollars, if appli \$ 0.00	t revenue. Amount in (a)(3) dollars, if appli \$ 0.00

	Annual Institutional Ex	penditures for each Pro	gram
	Amount in (a)(1) institutional d \$0.00	Amount in (a)(2) dollars, if appli \$0.00	Amount in (a)(3) dollars, if appli \$0.00
	Total of Institutional A	nnual Expenditures	
	Amount in all institutional dollars \$0.00		
loct	Revenue		

These categories are the categories described in Question 3 of the HEERF Lost Revenue FAQs (March 19, 2021, available at https://www2.ed.gov/about/offices/list/ope/heerflostrevenuefaqs.pdf).

Academic Resources Estimated Amount \$ 0.00	Unpaid student accounts receivable or other student account debts (including tuition, fees, and institutional charges) Estimated Amount \$0.00	Room and board Estimated Amount \$ 0.00

Enrollment declines, including reduced tuition, fees, and institutional charges

\$0.00

Supported research

Estimated Amount

\$0.00

Estimated Amount

Summer terms and camps

sources

Auxiliary services Cancelled ancillary events

Disruption of food service

Estimated Amount \$0.00

Estimated Amount \$0.00

Estimated Amount \$0.00

Estimated Amount \$0.00

Dormitory services	Childcare services	Use of facilities or venues, including	Bookstore revenue
Estimated Amount \$ 0.00	Estimated Amount \$ 0.00	external events such as weddings, receptions, or conferences (other than facilities associated with sectarian instruction or religious worship)	
		Estimated Amount \$ 0.00	
Parking revenue	Lease revenue	Royalties	Other operating
Estimated Amount \$ 0.00	Estimated Amount \$ 0.00	Estimated Amount \$ 0.00	revenue Estimated Amount \$ 0.00
Total (a)(1) lost revenue funds	Total (a)(2) lost revenue funds	Total (a)(3) lost revenue funds	TOTAL LOST REVENUE HEERF
\$0.00	\$0.00	\$ 0.00	\$0.00
			Estimated amounts need to sum to amounts reported in 9a
Briefly describe	the "other operatin	g revenue" reported a	above:
Brief description			

Enrollment - Academic

10) Provide the unduplicated count of students who were enrolled at least once as a degree/certificate seeking student within the reporting period and their enrollment status at the end reporting period. The three statuses (completed, withdrawn, and still enrolled) need to add up to the total number of students enrolled.

Enrollment status for all degree/certificate-seeking stude... ^

a) Complete the following table for the applicable reporting period

Academic level UNDERGRADUATE STUDENTS For students in both undergraduate and graduate categories, classify as a graduate student

Number of degree/certificate seeking students

Degree/Cert Seeking Students 150

Number of degree/cert. seeking students who completed a program at your institution

Students Completed 91

Number of degree/cert. seeking students who did not complete but were still enrolled at your institution

Students Did Not Complete

Number of degree/cert. seeking students who did not complete and withdrew from your institution

Students Withdrew 59

Academic level GRADUATE STUDENTS

For students in both undergraduate and graduate categories, classify as a graduate student

Number of degree/certificate seeking students

Degree/Cert Seeking Students 0

Number of degree/cert. seeking students who completed a program at your institution

Students Completed

Number of degree/cert. seeking students who did not complete but were still enrolled at your institution

 $\begin{array}{c} \text{Students Did Not Complete} \\ 0 \end{array}$

Number of degree/cert. seeking students who did not complete and withdrew from your institution

 $\begin{array}{l} \text{Students Withdrew} \\ 0 \end{array}$

Pell grant status (undergraduates only) PELL GRANT RECIPIENTS

Designate the student as a Pell grant recipient if the student was a Pell grant recipient at any time within the applicable reporting period

Number of degree/certificate seeking students

Degree/Cert Seeking Students 148

Number of degree/cert. seeking students who completed a program at your institution

Students Completed 89

Number of degree/cert. seeking students who did not complete but were still enrolled at your institution

Students Did Not Complete 0

Number of degree/cert. seeking students who did not complete and withdrew from your institution

Students Withdrew 59

Pell grant status (undergraduates only) NON-PELL GRANT RECIPIENTS Designate the student as a Pell grant recipient if the student was a Pell grant recipient at any time within the applicable reporting period

Number of degree/certificate seeking students

Degree/Cert Seeking Students 2

Number of degree/cert. seeking students who completed a program at your institution

Students Completed 2

Number of degree/cert. seeking students who did not complete but were still enrolled at your institution

Students Did Not Complete 0

Number of degree/cert. seeking students who did not complete and withdrew from your institution

Students Withdrew 0

Enrollment intensity PART-TIME For students who had multiple enrollment intensities, classify as full-time

Number of degree/certificate seeking students

Degree/Cert Seeking Students 0

Number of degree/certificate seeking students who completed a program at your institution

Students Completed 0

Number of degree/certificate seeking students who did not complete but were still enrolled at your institution (i.e., last enrollment record at the end of the reporting period is not a withdraw record)

Students Did Not Complete $\mathbf{0}$

Number of degree/certificate seeking students who did not complete and withdrew from your institution (i.e., no completion record and the last enrollment record at the end of the reporting period is a withdraw record) Students Withdrew

Enrollment intensity **FULL-TIME** For students who had multiple enrollment intensities, classify as full-time

Number of degree/certificate seeking students

Degree/Cert Seeking Students 150

Number of degree/certificate seeking students who completed a program at your institution

Students Completed 91

Number of degree/certificate seeking students who did not complete but were still enrolled at your institution (i.e., last enrollment record at the end of the reporting period is not a withdraw record)

 $\begin{array}{l} \text{Students Did Not Complete} \\ 0 \end{array}$

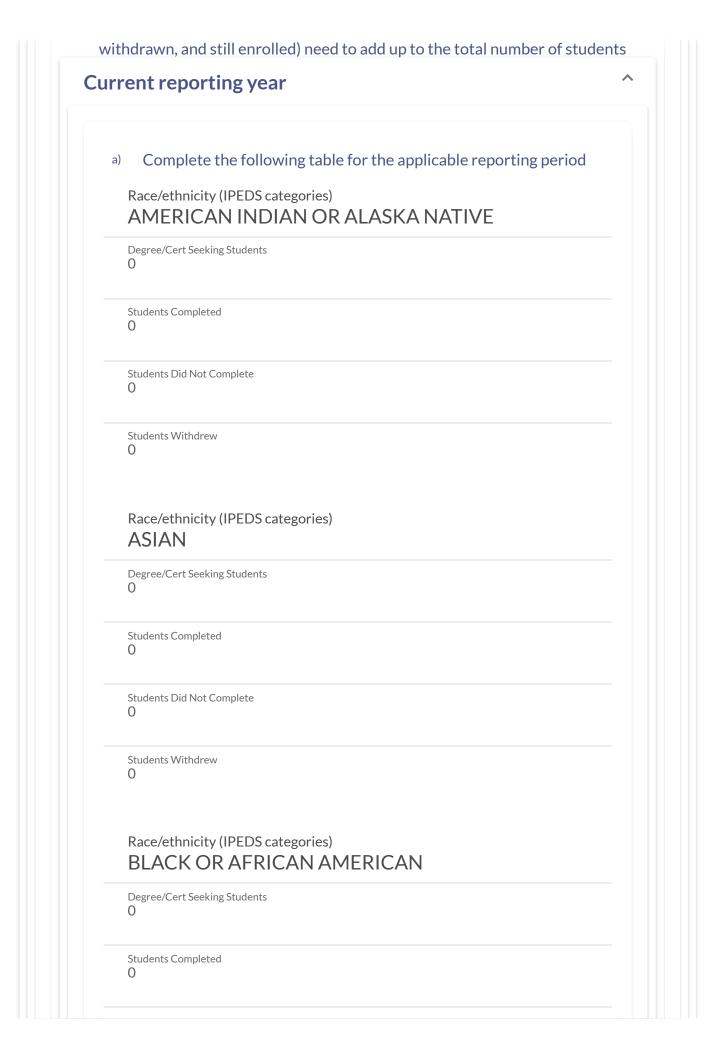
Number of degree/certificate seeking students who did not complete and withdrew from your institution (i.e., no completion record and the last enrollment record at the end of the reporting period is a withdraw record)

Students Withdrew 59

Enrollment - Race

^

10) Provide the unduplicated count of students who were enrolled at least once as a degree/certificate seeking student within the reporting period and their enrollment status at the end reporting period. The three statuses (completed,



 $\begin{array}{c} \text{Students Did Not Complete} \\ 0 \end{array}$

 $\begin{array}{l} \text{Students Withdrew} \\ 0 \end{array}$

Race/ethnicity (IPEDS categories) HISPANIC/LATINO

Degree/Cert Seeking Students 150

Students Completed 91

 $\begin{array}{c} \text{Students Did Not Complete} \\ 0 \end{array}$

Students Withdrew 59

Race/ethnicity (IPEDS categories) NATIVE HAWAIIAN OR OTHER PACIFIC ISLANDER

 $\begin{array}{c} {\sf Degree/Cert Seeking Students}\\ 0 \end{array}$

Students Completed 0

Students Did Not Complete $\mathbf{0}$

Students Withdrew 0

Race/ethnicity (IPEDS categories) WHITE

Degree/Cert Seeking Students 0

Students Completed 0

 $\begin{array}{c} \text{Students Did Not Complete} \\ 0 \end{array}$

Students Withdrew $\mathbf{0}$

Race/ethnicity (IPEDS categories) TWO OR MORE RACES

Degree/Cert Seeking Students 0

 $\begin{array}{c} \text{Students Completed} \\ 0 \end{array}$

 $\begin{array}{c} \text{Students Did Not Complete} \\ 0 \end{array}$

Students Withdrew 0

Race/ethnicity (IPEDS categories) RACE/ETHNICITY UNKNOWN

Degree/Cert Seeking Students 0

 $\begin{array}{c} \text{Students Completed} \\ 0 \end{array}$

 $\begin{array}{c} \text{Students Did Not Complete} \\ 0 \end{array}$

 $\begin{array}{c} \text{Students Withdrew} \\ 0 \end{array}$

Race/ethnicity (IPEDS categories) NONRESIDENT ALIEN

Degree/Cert Seeking Students 0

Students Completed 0

Students Withdrew \mathbf{O}

Enrollment - Gender/Age

10) Provide the unduplicated count of students who were enrolled at least once as a degree/certificate seeking student within the reporting period and their enrollment status at the end reporting period. The three statuses (completed, withdrawn, and still enrolled) need to add up to the total number of students enrolled.

 $\mathbf{\Lambda}$

 \wedge

Current reporting year

a) Complete the following table for the applicable reporting period

Gender (IPEDS categories) WOMEN

Number of degree/certificate seeking students

Degree/Cert Seeking Students 110

Number of degree/certificate seeking students who completed a program at your institution

Students Completed 66

Number of degree/certificate seeking students who did not complete but were still enrolled at your institution (i.e., last enrollment record at the end of the reporting period is not a withdraw record)

Students Did Not Complete 14

Number of degree/certificate seeking students who did not complete and withdrew from your institution (i.e., no completion record and the last enrollment record at the end of the reporting period is a withdraw record)

 $\begin{array}{c} \text{Students Withdrew} \\ \textbf{30} \end{array}$

Gender (IPEDS categories) MEN

Number of degree/certificate seeking students

Degree/Cert Seeking Students 40

Number of degree/certificate seeking students who completed a program at your institution

Students Completed 23

Number of degree/certificate seeking students who did not complete but were still enrolled at your institution (i.e., last enrollment record at the end of the reporting period is not a withdraw record)

Students Did Not Complete 6

Number of degree/certificate seeking students who did not complete and withdrew from your institution (i.e., no completion record and the last enrollment record at the end of the reporting period is a withdraw record)

Students Withdrew 11

Age (IPEDS categories) AGES 25 AND OLDER

Number of degree/certificate seeking students

Degree/Cert Seeking Students 85

Number of degree/certificate seeking students who completed a program at your institution

Number of degree/certificate seeking students who did not complete but were still enrolled at your institution (i.e., last enrollment record at the end of the reporting period is not a withdraw record)

Students Did Not Complete 10

Number of degree/certificate seeking students who did not complete and withdrew from your institution (i.e., no completion record and the last enrollment record at the end of the reporting period is a withdraw record)

 $\begin{array}{c} \text{Students Withdrew} \\ \textbf{30} \end{array}$

Age (IPEDS categories) AGES 24 AND YOUNGER

Number of degree/certificate seeking students

Degree/Cert Seeking Students 65

Number of degree/certificate seeking students who completed a program at your institution

Students Completed 38

Number of degree/certificate seeking students who did not complete but were still enrolled at your institution (i.e., last enrollment record at the end of the reporting period is not a withdraw record)

Students Did Not Complete 5

Number of degree/certificate seeking students who did not complete and withdrew from your institution (i.e., no completion record and the last enrollment record at the end of the reporting period is a withdraw record)

Students Withdrew 22

Age (IPEDS categories) AGE NOT AVAILABLE IN ADMINISTRATIVE RECORDS

(E.G., IPEDS, FAFSA, ETC.)

Number of degree/certificate seeking students

Degree/Cert Seeking Students 0

Number of degree/certificate seeking students who completed a program at your institution

Students Completed 0

Number of degree/certificate seeking students who did not complete but were still enrolled at your institution (i.e., last enrollment record at the end of the reporting period is not a withdraw record)

Students Did Not Complete 0

Number of degree/certificate seeking students who did not complete and withdrew from your institution (i.e., no completion record and the last enrollment record at the end of the reporting period is a withdraw record)

Students Withdrew 0

FTE Positions

^

Provide the number of full-time equivalent (FTE) positions as of the listed reporting dates by IPEDS categories. (The number of FTE positions includes all staff regardless of whether the position is funded by Federal, State, local, or other funds—including instructional and non-instructional staff and contractors—and equals the sum of the number of full-time positions plus the full-time equivalent of the number of part-time positions).

Instructional Staff

An occupational category that is comprised of staff who are either: 1) Primarily Instruction or 2) Instruction combined with research and/or public service. The intent of the Instructional Staff category is to include all individuals whose primary occupation includes instruction at the institution.

Full-time equivalent (FTE) positions as of November 1, 2022

1	-	١	ı.	
5	-	ł	ľ	
	1			

Non-Instructional Staff	Non-	Instru	uctiona	al Staff
-------------------------	------	--------	---------	----------

Full-time equivalent (FTE) positions as of November 1, 2022

10

Accreditor Approval

12) Did your institution receive approval from your primary accreditor to offer distance education after the start of the national emergency?

Yes

Yes

No

No

- a) Did your institution receive temporary approval from your primary accreditor to offer distance education?
- b) Did your institution receive permanent approval from your primary accreditor to offer distance education?

c)	Provide the name of your institution's primary accreditor that provided
	temporary and/or permanent approval

Accrediting Commission for Career School and Colleges (ACCSC)

 d) Are you accredited by an agency that does not have distance education within its scope of recognition and therefore relied on COVID-19 flexibilities to offer distance education?

Yes No

Website Policies | API Documentation | Glossary | About the Data | Grantee Help | Data Download ED.gov